

WELCOME TO THE AGENCY! THE TOOLS FOR GETTING A JUMP START OF YOUR TAX

OR IF YOU DECIDE TO GO TO THE OFFICE BOOK AN APPOINTMENT AND FIND OUT WHAT TO BRING WITH YOU

tentia informa



00000 10 Foreword

"All citizens have equal social dignity and are equal before the law, without distinction of sex, race, language, religion, political opinion, personal and social conditions.

It is the duty of the Republic to remove those obstacles of an economic or social nature which constrain the freedom and equality of citizens, thereby impeding the full development of the human person and the effective participation of all workers in the political, economic and social organization of the country."

Art.3 Italian Constitution

Serving our citizens remotely has become common practice for our Administration, with a further step towards inclusive digitization by making accessible its services to those who, provided with a CIE (electronic identity card) as a means of identification and authentication, have not activated Fisconline or Entratel.

All the services currently available remotely can be found in this guide in a systematic and methodical disposition: from those via email and certified electronic mail (Pec) to telephone services including, of course, every means of online dialogue through telematics services with and without registration.

In some cases, we have improved existing solutions or developed new and even leaner ones in order to further simplify the methods of dialogue with our users.

Ernesto Maria Ruffini Director-General Italian Revenue Agency



WELCOME TO THE AGENCY! THE TOOLS FOR GETTING A JUMP START OF YOUR TAX OR IF YOU DECIDE TO GO TO THE OFFICE

BOOK AN APPOINTMENT AND FIND OUT WHAT TO BRING WITH YOU

(February 2022)

INT	RODUCTION	2
1.	HOW TO REQUEST THE SERVICES OF THE AGENCY	3
	1.1 Online	3
	1.2 By e-mail or Pec	3
	1.3 Video call service	
	1.4 At the office	5
	1.4.a Book an appointment	6
	by phone	. 6
	• online	
	 with "AgenziaEntrate" mobile app with the "web ticket" 	
_		
2.	SERVICES PROVIDED1	
	2.1 Requesting the tax code/health card and the duplicate1	
	2.2 Communication of the IBAN for refunds to the checking account1	
	2.3 Registration of lease agreements and deeds in general1	
	2.4 Tax refunds1	
	2.5 Transmission online of inheritance tax return1	۱9
	2.6 Issue of certificates	
	2.7 The web service "Submission of documents and applications"	
	2.8 The web service "Certificate of assignment of Tax Code and VAT"2	
	2.9 Communications following the verification of returns	
	2.10 Correction of cadastral data	
	2.11 Cadastral certification	26
	2.12 Mortgage inspection	
	2.13 Query of the register of Communications	31
3.	ONLINE SERVICES WITHOUT AUTHENTICATION	32

The quality of translation and its consistency with the text of the original language of the work are the sole responsibility of the author(s) of the translation. In case of any discrepancy between the original work and the translation, only the text of the original work must be considered valid.



INTRODUCTION

There are several ways to deal with services and assistance provided by the Revenue Agency.

You can do it directly:

- online from the website
- by e-mail or certified e-mail (Pec)
- from the Agency's mobile app
- at the office.

The preferential channel for the provision of Agency services becomes **telematics** avoiding unnecessary waiting, queues and gatherings.

If, for any reason, it is not possible to use the telematics channels and cannot receive assistance remotely you can still ask for an appointment at the office, using the telephone, the *website* or the *mobile app*.

The web ticket service, available both on the website and on the *App*, allows booking a ticket eliminating queues, choosing the Agency office on the desired day and time with the option of the service needed.

This guide provides useful information on how to receive Agency services, how to book an appointment and what customers have to bring with them to the office.

In addition, this guide gives detailed information for some services which can be requested through different options (online, e-mail or certified e-mail PEC, or in the office).



1. HOW TO REQUEST THE SERVICES OF THE AGENCY

1.1 Online

On the Agency's website, it is possible to use many services directly, without the need for any registration (more details in <u>chapter3</u>).

For other services, instead, it is necessary to have SPID credentials, the Public Digital Identity System, or a National Service Card (CNS) or Agency credentials to access – Tax Account

In addition, it is possible to access the authenticated area of the Revenue Agency website, and take advantage of telematics services through the Electronic Identity Card (CIE).

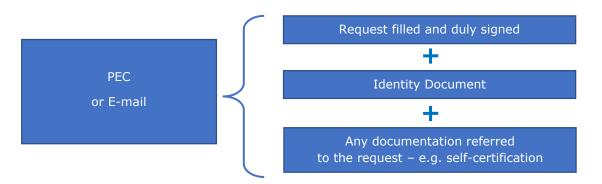
The Electronic Identity Card is the safest and most flexible tool for the protection of citizens' physical and digital identity. It guarantees the identity of the holder in consulting its own personal data and those of taxpayers by proxy.

"Enter with CIE" is the authentication model provided in the Digital Administration Code to which the Revenue Agency and the Revenue-Collection Agency have agreed. The aim is to make the use of online services more and more extensive and to allow taxpayers to carry out several operations without having to move from their home or office.

1.2 By e-mail or Pec

The taxpayer may submit the request for a service by e-mail or PEC remotely, attaching the necessary documents and indicating all references (e.g., telephone number) for any subsequent contacts.

Companies with PECs should preferably send their requests through this channel (the fastest way to process the request).





1.3 Video call service

The new video call service allows a dialogue "live" with the officials of the Revenue Agency to receive assistance in an easy way through video interaction comfortably from your *computer, smartphone* or *tablet* without moving from home. You can for example, register a rental contract, get assistance with income tax returns and refunds or ask for health card duplicate.

HOW TO ACTIVATE THE SERVICE

The new communication channel can be activated:

- by the user directly
- by the office sending to the taxpayer an email to set up an appointment, it would be useful for processing the inquiry more easily and quickly.

ATTENTION

In order to proceed with the video call you must first accept the terms and conditions of the service, which are set out in an email sent by the Revenue Agency.

In both cases, the official conducting the video call will send you the link to access by email the day before the appointment.

You can book your video appointment through one of our operators in the dedicated section of the Internet website of the Agency: (*Home > Contatti e assistenza > Servizio di videochiamata*) or using the app "*AgenziaEntrate"*.



Once logged in, simply select the topic of interest and choose the date and time. You can request an appointment either from your office of reference (by residence, registered office or place of registration of a deed) or from the office in charge of your file.

WHAT YOU CAN REQUEST

You can receive assistance about:

- "Deeds and inheritance successions" (area Registration)
- "Income Tax returns and refunds" (area Direct Taxation)
- "Tax Code and duplicate of health Card" (area Taxpayer Identification).



For the performance of the service, the Italian Revenue Agency uses platforms, in compliance with EU Regulation no. 2016/679 and the security requirements requested by the Italian Revenue Agency. Personal data will always be processed in accordance with the principles of lawfulness and correctness and in compliance with all relevant regulations.

In order to protect your confidentiality, our operators undertake not to make any video or audio recordings and not to acquire images during the connection and ask you to do the same.

Remember that in order to proceed with the video call you must first have read and accepted the privacy policy and the general conditions of the service.

1.4 At the office

If you are unable or cannot receive the service online, you can book an appointment at the desired office. In this case, it is advisable to go to the counter bringing the form already filled out and a copy of an identification document.

FOR TAXPAYERS GOING TO THE OFFICE

It is important to present yourself with the original form to submit and a copy of a valid identity document: Identity card, driving licence, passport (for EU citizens), residence permit or passport with visa -if required - (for non-EU citizens).

THE DELEGATION

If you go to the office **on behalf of another person**, when it is possible for the service needed, you must have:

- the proxy
- a copy of your own identification document
- a copy of an identification document of the delegating party.



1.4.a Book an appointment

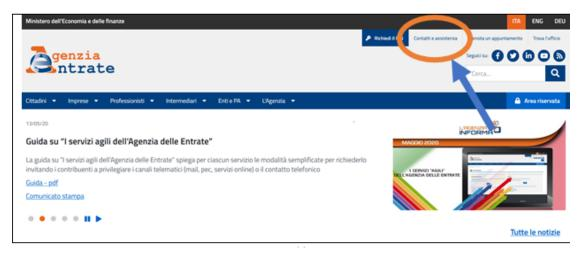
For requests that cannot be processed remotely, it is necessary to book an appointment at the office (for all services that can be provided at the counter):

• by phone

You must call the toll-free number **800.90.96.96** or **+39.0696668907** from your mobile phone, choosing option 3. The numbers are active 24 hours a day and allow choosing the office to which you want to go, as well as the desired day and time.

• online

From the home page of the Italian Revenue Agency website click on "Contacts and assistance".



CONTATTI E ASSISTENZA	Contatti e assistenza
Emergenza Coronavirus - Richiesta servizi essenziali in modalità semplificata	In questa pagina sono presenti i canali che l'Agenzia mette a disposizione sia per l'assistenza fiscale sia per quella catastale e ipotecaria dal telefon
Assistenza fiscale	alla web mail, agi uffici. E' possibile, inoltre, segnalare up
Assistenza catastale e ipotecaria	Emergenza Coronau stá servizi essenzial in modalità semplificata
leclami, elogi e suggerimenti	Assistenza fiscale Assistenza fiscale
Siti web regionali	Bestami. elogi e suggerimenti
Risposte alle domande più frequenti	Stimutepool
	 Eas
	Borus vacanze
	Cittadini, in caso di difficoltà con l'uso dell'app IO, necessaria per richiedere il bonus, scopri <u>come ricevere assistenza</u> . Esercenti attività turistico-ricettiva: in caso di problemi con l'utilizzo dell'applicazione online, oltre all'area tematica dei bonus vacanze.

On the next page, you can choose an appointment for:

- tax assistance
- cadastral and mortgage assistance.

Following the guided steps, it is possible to book an appointment with an official, choose the office and the service you wish to request, the day and time among the ones available.

At the end of the booking, you will see the receipt and the booking number.



• with "AgenziaEntrate" mobile app



The application can be downloaded from IOS, Google and Microsoft stores. To book an appointment you do not need to register or have authenticated access credentials. All you need is an e-mail address and a telephone number.

The steps to follow

- 1. Go to "Appointments and tickets".
- 2. Choose "Book an appointment" and book for the desired day.
- 3. Enter the first letters of the service to be booked, choosing from the many services offered: for example, tax code, health-card, VAT number, telematics services, pre-filled tax return, registration of rental contracts, communication of irregularities of income tax return.
- *4.* Insert your data: e-mail address, phone/mobile number, tax code.
- Accept the "declaration of the service use only in a personal statement" and go to "Next".
- 6. Find the office closest to your home on the map; alternatively, you can also book an appointment in a different office. These services, in fact, can be provided by any territorial office of the Italian Revenue Agency.
- 7. Choose your preferred day and time from those proposed.
- 8. Check the summary data on the App screen and go to "Book".
- 9. Display the appointment booking number.

With "Take a ticket for today" it is possible, instead, to receive a ticket to use in the same day going to the office directly at the scheduled time. The services that can be offered, for example, are:

- Tax code, Health Insurance Card and VAT number
- Notifications of irregularities and tax statement
- Request of authentication for telematics services
- Document delivery
- Registration of deeds and lease agreements.





with the "web ticket"

With the "web ticket" service, it is possible to book, without going to the office and without queuing. This service avoids gatherings at an Agency office.

The ticket can be used on the same day for "fast" services: tax code, health card and VAT number, telematics availability, document delivery, request of certificates.

With the "web ticket", you can go to the counter, therefore, directly at the time indicated on the "ticket".

HOW TO BOOK ON THE AGENCY WEBSITE

On the Italian Revenue website in the section <u>"Contacts and assistance" > "Tax</u> <u>assistance" > "Delete online queues (web ticket)".</u>

Ti trovi in: <u>Home</u> / <u>Contatti e assistenza</u> / <u>Assistenza fiscale</u> / Elimina code online

CONTATTI E ASSISTENZA

Elimina code online (web ticket)

Il servizio web ticket consente di prenotare un biglietto elimina code presso un ufficio dell'Agenzia da utilizzare nello stesso giorno e limitatamente ad alcuni servizi. La prenotazione consente di recarsi in ufficio direttamente all'ora indicata sul "ticket".

Come prenotare il "web-ticket"

Per ricevere il ticket " virtuale" è sufficente seguire il percorso guidato e compilare una semplice form. Inviata la richiesta, si riceverà una e-mail con all'interno un link da cliccare per la conferma del web ticket. Il servizio, a questo punto, invierà automaticamente il biglietto (ticket) da stampare e presentare in ufficio.

Attenzione: il ticket, che può essere prenotato dalle ore 6.00 fino a esaurimento della disponibilità, è valido esclusivamente nella giornata in cui è stato richiesto e va utilizzato dall'orario indicato nella prenotazione. Si raccomanda di presentarsi in ufficio qualche minuto prima dell' ora indicata sul biglietto per evitare di perdere il proprio turno.

Prenota il ticket

It is necessary:

- click on "Book your ticket", select the region and the office where you wish to book your ticket
- select the desired service from those available
- follow the guided steps and fill in the form, entering the required data.



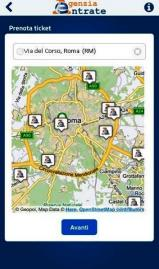
You will receive an e-mail with a link inside clicking on to confirm the web ticket.

The service will then automatically send the ticket to be printed and showed at the office.

Ggenzia ntrate 2-0 HOW TO BOOK ON THE AGENCY APP Utilità Avvisi Servizi The web ticket can also be relayed through the mobile App "AgenziaEntrate", downloaded from IOS, Google and Microsoft stores. Cassetto fiscale Ricevute S 1) Install the Italian Revenue Agency App and access to **Stato richieste Civis** Notifiche the page. apuntamenti e tick Contatta l'Agenzia **O**_{+} Verifica CF/P.IVA Richiedi PIN P Ż 2) Go to "Appointments and tickets" and select "Get a ticket for today". Dichiarazione re e Corrispettivi ecompilata genzia < ntrate Appuntamenti e ticket **G**enzia ntrate < 0 Prendi un ticket per Prenota un Prenota ticket appuntamento oggi Via del Corso, Roma (RM) 3) Choose from the map the office where you want to book

the ticket. Depending on the starting address (inserted in the top bar or identified by the geolocation), the App shows the nearest offices on the map.

If you do not find the ticket in the nearest office, you can choose another office and book (almost all fast services can be provided at any office).



- **G**enzia ntrate < 0 4) Choose the desired service from the drop-down Prenota ticket menu. Enter the tax code, the security code and ROMA TEST- UFFICIO TEST -UT select "Book". VIA GIUSEPPE VERDI, 15 O Selezionare un servizio Codice fiscale Ricorda codice fiscale 0 Inserisci nel campo "Codice di sicurezza" i caratteri che vedi. 5) Display the ticket with the number of the service Altra immagine booked at the selected office and the timetable. **G**enzia ntrate < The number will be A called directly at the I tuoi ticket Codice di sicurezza: counter at the Codice di sicurezza indicated time. 08/09/2020 10:30 - TJ: ROMA - Informativa sulla privacy Vedi le code Numero ticket **ED-W005** Ora prenotazione 10:30 del genzia 08/09/2020 6 < ntrate Servizio Prenotato I tuoi ticket Codice fiscale, Tessera sanitaria e Partita IVA 08/09/2020 10:30 - TJ: ROMA - - 6) The ticket can be viewed in the "Your tickets" section.

ATTENTION

The ticket can be booked from 6.00 a.m. until availability runs out. It is valid only on the day on which it has requested and must be used at the time indicated in the booking. To avoid missing your appointment, you must arrive at the office a few minutes before the time indicated on the ticket.



2. SERVICES PROVIDED

To take advantage of many of the services offered by the Italian Revenue Agency it is necessary to have SPID credentials, the Public Digital Identity System, or a National Service Card (CNS), Electronic Identity Card (CIE) or Agency access credentials for the website reserved area.

Those in possession of the authenticated access may, for example:

ACCESS YOUR TAX ACCOUNT TO CONSULT

- the income tax returns submitted
- payments made
- registered leases and deeds
- communications and refunds received
- own unique certifications tax year status of employment payments sent to the Agency by tax substitutes

• USE THE MANY SERVICES AVAILABLE AT THE <u>RESERVED AREA</u>, INCLUDING

- access to the pre-filled tax return
- payment of taxes, fees and national workers contributions (F24 web)
- registration of a rental agreement (RLI)
- CIVIS assistance with communications of irregularities, following automatic checks on income tax returns, telematics notices and payment folders, communications for the promotion of spontaneous tax fulfilment- compliance-, leases, service for the correction of F24 form tax payments and the sending of documents for formal tax controls. Professionals are invited to give priority to using the telematics service, limiting the use of alternative channels in the event of unsuccessful telematics processing, the unavailability of the telematics channel, or in the event of no response via CIVIS
- submission of inheritance tax return, automatic cadastral transfer and transcription of the property (SuccessioniOnLine)
- presentation of updating of buildings and land prepared by qualified technical professionals (architects, engineers, agronomists, surveyors, building experts)
- consultation of the cadastral and mortgage database, free of charge and taxfree, in relation to real estate for which the applicant is the owner, even as a shareholder, of the right of ownership or other real rights
- consultation of the cadastral data of a property and the data in the cadastral register of properties owners following a search by tax code.



ACCESS ON LINE SERVICES

In accordance with the provisions of Decree Law No 76/2020 (Simplification Decree), the Agency can no longer issue credentials to ordinary citizens. Only professionals, business and companies will be able to continue to use their credentials until a date to be established by a specific decree

Individual persons holding SPID, CIE or CNS, if they are holders of an active VAT number or if they are already authorised to operate in the name and on behalf of companies, entities or professionals (so-called "appointed managers" and "appointed operators"), can retrieve their credentials (password and *pin code*) in the reserved area by selecting the item "*Pin code/credentials retrieval*" in the "*User Profile*" section.

Individual persons, with an active VAT number or already authorised to operate in the name and on behalf of companies, bodies or professionals can apply for authorisation to use online services:

- online from the services <u>registration</u> page, by entering personal data relating to the last declaration submitted; the first part of the Pin code, the initial password and the second part of the Pin code are sent by post to the domicile
- via the Agency's app for mobile devices (smartphones, tablets), which can be downloaded free of charge from the website or the main stores.

It is possible to send the application form, digitally signed, as an attachment to a certified e-mail (PEC) message.



The Pec address must be for the exclusive use of the applicant in order to guarantee the confidentiality of the first part of the Pin code and the initial password, which will be sent by the Agency.

The second part of the Pin code will be withdrawn directly by the applicant by selecting the following links from the Revenue Agency homepage: "<u>Reserved Area</u> \rightarrow Services \rightarrow Utility and verification services \rightarrow For those who have requested the Pin code from an Office" and entering the data contained in the printout sent by the Office.



2.1 Requesting the tax code/health card and the duplicate



It is possible to request a duplicate tax code or health card online. For the service you must connect to the following page

https://telematici.agenziaentrate.gov.it/RichiestaDuplicatoWeb/ScegliModalita.jsp

and follow the instructions accordingly.

Requesting a new health insurance card

As the expiration date approaches, the Sistema Tessera Sanitaria (Health Card System) automatically issues a new health card and sends it to the citizen's address of residence.

If, on the other hand, citizens have lost or had their valid health insurance card stolen, they can use the Agency's online services or agile tax services to request a new health card.

The Health Insurance Card with microchip, which is also valid as a National Services Card (TS/CNS), can be requested by accessing the reserved area via SPID, CIE or CNS or with the credentials issued by the Agency.

The Health Insurance Card without microchip (TS) can be requested through an online service without the need for authentication.

The new card can be requested by sending the completed, signed and scanned <u>AA4/8</u> form to the Agency's office, also by e-mail, together with a valid identity document.

For further information on the health insurance card, please refer to the special guide in the l' <u>AGENZIA INFORMA</u> section of the Agenzia delle Entrate website.



The request for the tax code/health card

For the attribution of the tax code to individual persons the taxpayer can choose one of the available services, by submitting the request form (<u>form AA4/8</u>), filled in and signed, and attaching the necessary documentation (in any case the identity document). The form can also be digitally signed.

The requested certificate of the tax code is transmitted to the taxpayer through the chosen channel.



The same methods can also be used for the application for the attribution of a tax code to non-individual persons and, with reference to persons not obliged to submit the application through "ComUnica", also for the request of declaration for a new business activity, change or termination of a business activity for VAT purposes. Please note that the request for the VAT number can be made through the online services *Entratel* and *Fisconline*.



Taxpayers con contact directly any office of the Agency or a contact center for any further information.



The link from where to pick up the form to fill out and bring to the office:

TAX CODES FOR INDIVIDUAL PERSONS AND RELATED VARIATIONS		PICK UP THE AA4/8 MODEL
---	--	-------------------------

The form for the request in the office the tax code for persons other than individual persons:







2.2 Communication of the IBAN for refunds to the checking account



For this type of communication, simply connect to the Italian Revenue website; access the reserved area with your credentials SPID, Electronic Identity Card (CIE), Service National Card (CNS) or the Revenue Agency credentials.

After authentication, you must select "Services for" - "Request" - "Refund credit and other amounts on account" and follow the instructions.



In addition to the normal procedures, the form for requesting refunds to be credited to the current account, digitally signed, may be presented as an attachment to a Pec – registered email message, without the possibility of delegation.

to access the service FIND HERE E-MAIL AND PEC OF THE OFFICES



AT THE OFFICE

It is possible to pick up the form to fill out to bring to the office:

IBAN COMMUNICATION

PICK UP THE FORM





2.3 Registration of lease agreements and deeds in general



Lease or rental contracts can be registered online using the Agency's telematics services (compulsory for real estate agents and owners of at least 10 properties).

You must access the reserved area of the Italian Revenue with your owned credentials SPID, Electronic Identity Card (CIE), National Service Card (CNS) or Revenue Agency credentials.

After authentication, you should select "Services for" – "Register Lease Agreements" and follow the instructions for "First Registration" or "Subsequent Activities".



The documentation can be sent by e-mail or Pec. In any case, the taxpayer will have to deposit in the office an original of the registered deed, together with the telematics stamp duties and the payment of form F24 if due.



The **RLI model** must be used for the registration of rental agreements and for communicating subsequent obligations. In it is necessary to indicate correctly the cadastral data of the property units to be rented.

The link from where to pick up the form to fill out to bring to the office:



There must always attach to the registration request:

- a copy (scan) of the original deed to be registered
- the registration request form (signed)
- the declaration in lieu of affidavit in which the applicant declares that he is in possession of the original of the document and that the image sent is in conformity with the aforesaid original
- an undertaking by the applicant to deposit an original of the document in the office
- a copy of the applicant's identity document
- the payment of the fees due for registration if it has to be paid.

The <u>RLI model</u> must be used for the registration of rental and lease contracts, together with the other annexes.





2.4 Tax refunds



Requests for refund of direct taxes or VAT (if they have not already been made in the return or TR form) or other indirect taxes, duly signed, can be sent via Pec or e-mail, telematics services or presented at the counter. Any supporting documentation and, in any case, a copy of a valid identity document must be attached to the telematics request.





The taxpayer however may contact an Agency office.





2.5 Transmission online of inheritance tax return



The telematics service for the inheritance tax return allows the transmission of the filled document to the Revenue Agency. All useful information can be found in a special section of the Agency's website.

ATTENTION

It is also possible to use the web version of the procedure. After accessing the reserved area, the service is available by following the path "*Home>Services>Declarations*" and then clicking on the link "*Declaration of inheritance*".



) BY E-MAIL OR WITH PEC

If the taxpayer cannot transmit autonomously through the telematics channel the inheritance tax return it is possible to transmit to the competent office according to the last residence of the deceased, by e-mail, Pec or telematics channels, the form (conforming to the approved one) filled in and signed, attaching:

- the supporting documentation described in the instructions to the "<u>Inheritance tax</u> return and application for cadastral land registry" available on the Italian Revenue Agency website
- the declaration in lieu of affidavit in which the applicant declares to be in possession of the originals of the necessary documents and declarations, as well as the conformity to the images sent, made by the applicant pursuant to article 47 of Presidential Decree n. 445/2000
- an undertaking by the applicant to deposit the original document in the office
- the identity document (s)
- the F24 form certifying the payment of taxes and self-assessment taxes by the taxpayer or the appropriate form, duly signed, for the request to debit the taxes to a bank or postal account.

Submission by registered letter or other equivalent means of delivery it is also permitted but it is important that clearly indicate the date of delivery. The presentation of receipt will be sent to the e-mail address indicated by the taxpayer in the form or, failing that, by SMS to the telephone number indicated in the form.

Once the return and attachments have been verified, the certificate of submission of the inheritance tax return (certified copy) is made available in the reserved area of the taxpayer who submitted the return in the "Withdraw documents" section.



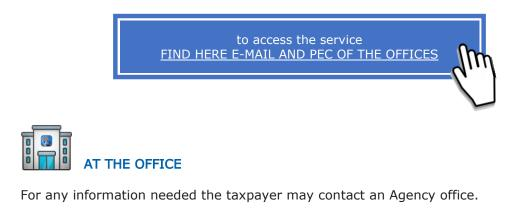
If the taxpayer does not have the access credentials, it will be sent to the e-mail address indicated in the form or to the one communicated by the person concerned by telephone.

The original of the return sent by e-mail, the originals of the replacement declarations and the other documents provided for in the instructions to the "<u>Inheritance tax return</u> <u>and application for cadastral land registry</u>" must then be produced in original to the office.

Inheritance tax return paper format - Form 4

Submission of the inheritance tax return using Form 4, in the remaining cases in which it is accepted may be sent by Pec or e-mail, as an alternative to submission at the office or by registered mail. In the case of sending by Pec or e-mail, in addition to the usual supporting documents, the additional documents indicated in the previous point must also be attached to the return. It is important that the taxpayer provide the Office with their own e-mail address, on which to receive any communications or documentation from the Office, or a telephone number.

In the case of sending by e-mail, <u>Form 4</u> and the attachments must be delivered to the relevant offices. Once the return and the attachments have been checked, the certificate of submission of the inheritance tax return (form 240) and the scan of the documents of <u>Form 4</u>, printed and signed, will be sent to the e-mail address indicated by the taxpayer.







2.6 Issue of certificates



The taxpayer or his delegate may submit, through the e-mail or Pec box or at an office, the request for a certificate filled and digitally signed or a handwritten signature affixed to the scanned request, attaching the necessary documents (always the valid identity document), including the certificate of payment by form F24 of the stamp duty (tax payment code 1599) and special taxes (tax payment code 1538), if due.

The certificate is transmitted to the taxpayer after verification of the payment of the amounts due.





For any information needed the taxpayer may contact an Agency office.





2.7 The web service "Submission of documents and applications"

The service allows authorised users to submit documents and requests electronically, either following a specific request by the Revenue Agency or on their own initiative for personal needs, and obtain the registration receipt.

This service allows submitting only if the legislation or the provisions of the Director of the Revenue Agency do not foresee a specific method of submission, transmission or communication.

The service is very simple and intuitive. In addition, a dedicated guide describing the cooperativity operation gradually is available in the area.

Ministero dell'Economia e delle Finanze							
Istanze e Certificati		i 2	Utente connesso: Utenza di lavoro: 42 Cambia Utenza				
Istanze Certificati							
Consegna documenti e istanze 😮		Certificato di attribuzione del codice fiscale 😮					
Nuova consegna Consulta le consegne effettuate. Guida all'utilizzo:	Nuova richiesta Consulta le richieste già effettuate.						
	Companie della Lieuria della	Certificato di attribuzione della partita iva 😮					
Servizio in sperimentazione presso gli Offici dell'Abruzzo, della Lombardia e della Toscana	ampania, della Liguria, della	Nuova richiesta Consulta le richieste già effettuate.					

After logging in to the personal authenticated area, the service is available by following the path "Services>Instances>Instances and certificates".



2.8 The web service "Certificate of assignment of Tax Code and VAT"

The service, available in the reserved area ("Certificates" section), allows to request and obtain tax code and VAT number certificates.

These are certificates attesting to the existence of a valid tax code or VAT number and the associated personal data registered in the Tax Registry.

The service provides for the issue of the certificate in just a few minutes, in the original format and in a certified copy (to be printed and showed if necessary).



After logging in to the personal authenticated area, the service is available by following the path "Services>>requests and certificates".



2.9 Communications following the verification of returns



The taxpayer authorized to Fisconline who receives a communication relating to an automated control (article 36-bis of Presidential Decree 600/1973 for income taxes and article 54-bis of Presidential Decree 633/1972 for VAT) or to a formal control of tax returns (article 36-ter of Presidential Decree 600/1973) may directly use the "CIVIS" service, or the assistance service through certified electronic mail (Pec).





The taxpayer however may contact an Agency office.



As from the 2017 tax year, automatic checks are also carried out on the "Communications of periodic VAT settlement data". In this case, prior to the issuance of the irregularity notice, any inconsistencies found as a result of the check are made available to the taxpayer through a special letter of invitation to compliance, which is published both in the "Cassetto fiscale" - section "L'Agenzia scrive", and within the service "Fatture e Corrispettivi" - section "Consultazione - L'Agenzia scrive".



2.10 Correction of cadastral data



The applicant who detects irregularities in cadastral data may request their correction through the telematics reporting service of cadastre (Contact Centre) or by sending the single application form to the Provincial Office – Land Register in whose jurisdiction the property is located.



The telematics service can be used only for certain types of error. On the Agency's website, on the page "<u>CORRECTION OF CADASTRAL DATA- WHAT IS IT</u>", you will find all cases in which you can request a correction.



AT THE OFFICE

Otherwise, the taxpayer can still refer to any office of the Agency providing <u>single</u> <u>query form</u> directly at the counter.





2.11 Cadastral certification



On-line cadastral survey services can be accessed both in the free area and in the reserved area.

In the free area

- With the "Telematics cadastral certificate" service you can obtain:
 - current cadastral certification by subject
 - current or historical cadastral data of a property registered in the Land Registry or in the Buildings Registry Cadastre
 - a map of a section of land registered in the Land Registry.

The service provides the online payment, through the pagoPA system, for the special cadastral fees and commissions applied by the Payment Service Provider and the selected payment means.



• Through the "Consultazione rendite catastali" service, it is also possible to consult, free of charge, the cadastral income of a property for which you have the cadastral data.

The cadastral inspection is not provided in pdf format but, by entering the cadastral data of a property, it allows you to know

- for buildings, the consistency and cadastral income
- for land, the surface area, the quality, the property and agricultural income.



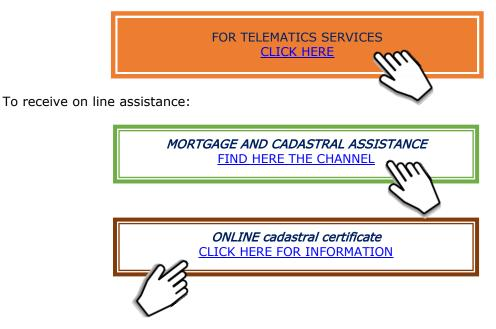


In the reserved area

- With the free service "**Consultazione personale online**", allows to obtain, limited to the properties for which the applicant is the owner of real estate rights
 - Current cadastral inspection (with cadastral holders) or historical cadastral survey (without holders) per property
 - a view of the map showing the parcel of land in the Land Registry
 - properties planimetry of the urban property unit
 - the mortgage inspection, with a list of formalities concerning the selected property, individual notes and, if available, the relevant title.

The search is carried out in the computerised database based on the user's tax code and, for mortgage inspections based on the current cadastral identification of the property.

- Through the free "Cadastral results" service, which does not provide the cadastral certificate on file in pdf format, but, by entering the tax code of the cadastral holder, the province and the municipality where the property is located, it is possible to find out
 - the holder's personal data
 - the cadastral identifiers of the property
 - the data on ownership and the relative share of rights
 - the cadastral income (for buildings), the property and agrarian incomes (for land).
- Through the **SISTER** portal (subject to registration and the signing of an agreement with the Agency) you can access cadastral and mortgage consultation services, paying fees for the assistance requested in releasing the certificate.





Online cadastral services and online mortgage inspection services enable searches to be carried out in the computerised database, which covers the whole of the national territory, unless the areas where is active the Land Register system (tavolare system).



AT THE OFFICE

Any office of the Revenue Agency – Land Registry can release certificate also accessing the repository and archives of the office.



2.12 Mortgage inspection



Online mortgage inspection services can be accessed either in the free area or in the restricted area.

In the free area

 With the "Telematics mortgage inspection" service, limited to searches for natural persons only, it is possible to consult the computerised mortgage database by selecting the relevant Real Estate Publicity Service Office (Conservatoria) and entering the personal details of the person of interest.

The service provided foresees an online payment, through the pagoPA system, of the mortgage fees and commissions applied requested by the Payment Service Provider and, at the same time, it shows the payment instrument chosen.

In case of payment, the system provides

- the list of identified subjects and any homonyms or the information that no subject with the required personal data has been found
- a summary list of formalities in which appears the person indicated in the search



In the reserved area

- With the free service "**Consultazione personale online**", which allows to obtain, limited to the properties for which the applicant is the owner of real estate rights:
 - current cadastral survey (with cadastral holders) or historical cadastral survey (without holders) per property
 - a view of the map showing the parcel of land in the Land Registry
 - planimetry of the urban property unit
 - the mortgage inspection, with a list of formalities concerning the selected property, individual notes and, if available, the relevant title.

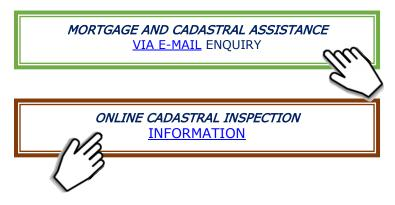
The search is carried out in the computerised database based on the user's tax code and, for mortgage inspections of the current cadastral identification of the property.



• Through the **SISTER** portal (after registering and signing an agreement with the Agency) access to land registry and mortgage consultation services, which provide for the online payment of special land registry or mortgage fees.



To request cadastral and mortgage assistance with an email or get more information on online mortgage inspection:



Online cadastral services and online mortgage inspection services enable searches to be carried out in the computerised database, which covers the whole of the national territory, with the exception of areas where the Land Register system (tavolare cadastral system) applies.



Mortgage inspections can be requested at the counters of the Real Estate Services of the Provincial Offices – Land Registry where, in addition to the computerised database, paper documents can be accessed.





2.13 Query of the register of Communications



The free-of-charge service "*Query of the Register of Communications*" allows you to find out the processing status of a mortgage cancellation. The request of information is released by providing the debtor's tax code.

The service can be requested electronically either in the user's reserved area or through the Sister portal.





AT THE OFFICE

Access to the Register of Communications may also be requested at the counters of the Real Estate Services of the Provincial Offices - Land Registry through the <u>application form</u>.





3. ONLINE SERVICES WITHOUT AUTHENTICATION

Many of the services that the Agency provides at the counter can be used directly on the website, without any registration.

Below some services can be reached directly from this same page by clicking on "GO TO THE SERVICE".

"CONTACT CENTER": ONLINE CADASTRAL DATA CORRECTION	GO TO THE SERVICE
CAR VIGNETTE CALCULATION	GO TO THE SERVICE
SEARCH FOR RENTAL LEASE PAYMENT IDENTIFICATION CODE	GO TO THE SERVICE
CALCULATION OF AMOUNTS FOR THE TAXATION OF JUDICIAL ACTS	GO TO THE SERVICE
QUERYING TELEMATICS MARKINGS	GO TO THE SERVICE
CALCULATION OF INSTALMENTS - AUTOMATED AND FORMAL CONTROL OF TAX RETURNS	GO TO THE SERVICE
VERIFICATION RECEIVED DECLARATION OF INTENT	GO TO THE SERVICE
VERIFICATION OF THE TAX CODE	GO TO THE SERVICE
VERIFICATION OF THE VAT NUMBER	GO TO THE SERVICE
BOOKING APPOINTMENTS	GO TO THE SERVICE
CALLBACK BOOKING	GO TO THE SERVICE
SEARCH FOR PROFESSIONALS QUALIFIED FOR VISA COMPLIANCE	GO TO THE SERVICE
TELEMATICS CADASTRAL CERTIFICATION	GO TO THE SERVICE
TELEMATICS MORTGAGE INSPECTION	GO TO THE SERVICE
PROPERTIES CADASTRAL INCOME	GO TO THE SERVICE
CADASTRAL CARTOGRAPHIC GEOPORTAL	GO TO THE SERVICE
QUERY OF CADASTRAL APPLICATION STATUS	GO TO THE SERVICE
RESEARCH OF LAND PARCELS COMPRISING CULTIVATION VARIATION	GO TO THE SERVICE

You can also use the Agency's **App** for mobile devices (smartphones, tablets), which can be FREE downloaded from the *website* or the main stores.

APP "AgenziaEntrate"

GO TO THE SITE PAGE





PUBLICATION BY THE ITALIAN REVENUE AGENCY SECTION ONLINE PUBLICATIONS OF THE COMMUNICATION AND PRESS OFFICE

Head Office: *Sergio Mazzei* Section head: *Cristiana Carta*

Editorial coordination: *Paolo Calderone, Giovanni Maria Liprandi* Graphic project: *Graphics station - Claudia Iraso*

In collaboration with the *Central Tax Services Department*

For the English version, thanks are given to the *International Relations of Resources Division*

Follow the agency on:

